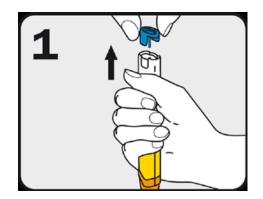


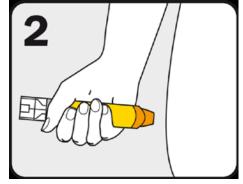
australasian society of clinical immunology and allergy



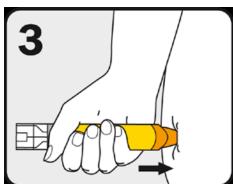
How to give EpiPen®

(with blue safety release and orange needle end)

1. Form fist around EpiPen® and pull off BLUE SAFETY RELEASE.



2. Place ORANGE en d against outer mid-thigh (with or without clothing).



- 3. PUSH DOWN HARD until a click is heard or felt and hold in place for 10 seconds
- REMOVE EpiPen[®]. Massage injection site for 10 seconds

Translations of "ASCIA First Aid for Anaphylaxis" and "How to give EpiPen" were supported by an educational grant from Alphapharm.

ASCIA is the peak professional body of Clinical Immunologists and Allergists in Australia and New Zealand

Website: www.allergy.org.au ABN: 45 615 521 452